Session is being recorded

Buena Vista Continuation High School

Taft Union High School District





Table of contents

Buena Vista High School

- O1 School Demographics
- **02** Identifying a Need
- Sharing of Strategies to Address Suspension Rates
- **Questions**

1. Demographics



01

School Demographics



91 84 % 5 % 9-12

Total Enrollment

Percentage of Socio Economically
Disadvantaged

Percentage of English Learners

Grade Levels Served

2. Identifying a Need



Suspension Rates

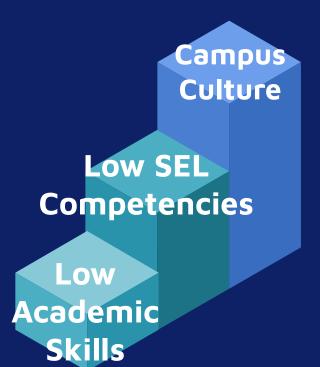
	2016-17	2017-18	2018-19	Reduction	3 Year Average
Buena Vista High School	14.3%	9.0%	.9%	-13.4%	8.1%

"We do the best we can until we know better. Then, when we know better, we do better."



Because We Qualified for CSI Due To Our High Suspension Rate

We Worked with KCSOS on Root Cause Analysis



Campus Culture

Our Primary Weakness was identified as a toxic campus culture


Low SEL Competencies

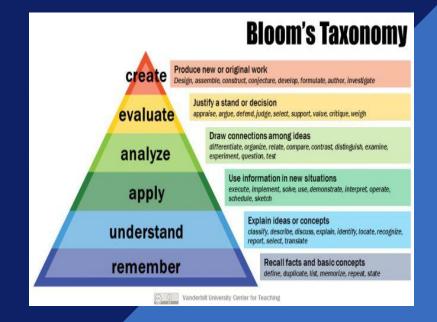
Because of ACES, students had not developed SEL Competencies

Low Academic Skills

Due to patterns of poor school attendance and other ACES outcomes, most students had very low academic skill & lack of school success

You Have to Maslow before you can Bloom









3. Strategies to Address
Suspensions





SEAL Training for Faculty & Practicing **Skills with Students**





Mentoring Initiative: **Building and** Leveraging Relationships



SAVE Promise
Club Leaders:
Celebrating
Kindness & Care



4. Questions





Thanks!

Please feel free to contact me with further questions:

Chelle Koerner, Principal Buena Vista High School ckoerner@taftunion.org (661)763-2383